
# SPS-Sliding Panel System



The Sliding Panel System is our reference moving panel mechanism and allows complete concealment of a flat screen television. The mechanism takes a panel inwards and moves it out of sight behind the surrounding panel work before advancing the screen to sit flush with the wall. A distinctively brilliant design, this one of a kind mechanism offers the ultimate in look, functionality and 'wow' factor. Available in a host of options, the Sliding Panel System allows you to design a wall or cabinet with complete freedom.

#### **Design Highlights**

- Range of Single Panel and Split Panel Options
- Space Efficient Design
- Wide Range of Cabinetry and Wall Design Options
- Unique Functionality



## Options

- Marine Suitable Option
- Bang & Olufsen / Loewe Mount Option
- Beo 4 Control Option

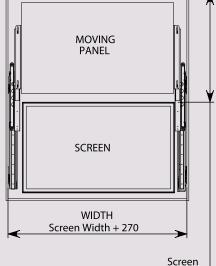




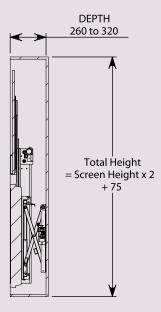




**Technical Specification** 







## **Specification**

Depth in Wall:	260-	320mm
Maximum Weight of N	Noving Panel:	30kg
Maximum Weight:		100kg
Shipping Dimensions		
(WxDxH)	1200 x 500 x 3	500mm
Shipping Weight:		60kg

() futureautomation