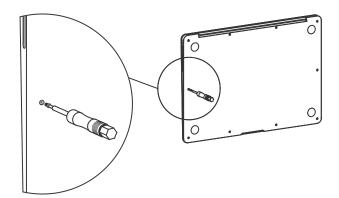
## MacBook Air (13-inch, 2021) Ledge Adapter SCOMPUICCKS

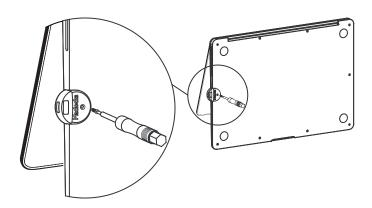
Assembly Instructions



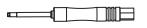
1 REMOVE SCREW ON THE RIGHT SIDE OF THE LAPTOP USING SCREWDRIVER PROVIDED



INSTALL LEDGE WHILE THE LAPTOP'S LID IS OPEN 2 WITH THE SCREW PROVIDED



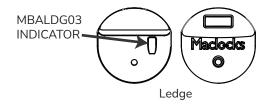
IN THE BOX



Screwdriver

**Attachment Screws** (Only one screw is required)

2

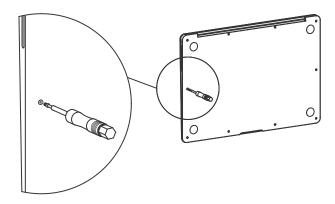


©Compulocks Brands Inc. All Rights Reserved. www.compulocks.com | online@maclocks.com | +1 800-948-0344 Sheet 1 of 1

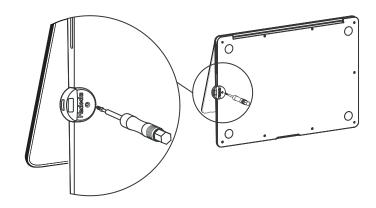
## 

**Assembly Instructions** 

REMOVE SCREW ON THE RIGHT SIDE OF THE 1 LAPTOP USING SCREWDRIVER PROVIDED



INSTALL LEDGE WHILE THE LAPTOP'S LID IS OPEN WITH THE SCREW PROVIDED



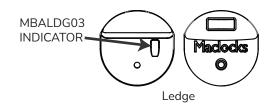
IN THE BOX



Screwdriver



**Attachment Screws** (Only one screw is required)



©Compulocks Brands Inc. All Rights Reserved.